# Developing Master Plans Enterprise Funds and the City's Capital Improvement Program



Paula C. Brown, Public Works Director

Thomas McBartlett III, Interim Director of Electric

- ➤ Provide the framework for future improvements to accommodate growth and to keep the system from falling into unsafe repair deficiencies
  - > Prioritize improvements on a 20 year outlook (not 2 year budget cycle)
- Define significant system repairs/replacements
  - Will include projects that may be capitalized
  - Will help to provide "just in time" improvements/rehabilitation so infrastructure systems do not fail
  - > Allows lowest responsible costing for infrastructure systems
- > Verify or determine deficiencies in operational requirements and staffing
- > Ensure adequacy in meeting regulatory compliance concerns
- > Include financing strategy: rate evaluation and SDC component
  - > Final capital projects lists are financially constrained and balanced with anticipated funds
- Review master plans on a regular cycle to verify impact of recent development and system improvements

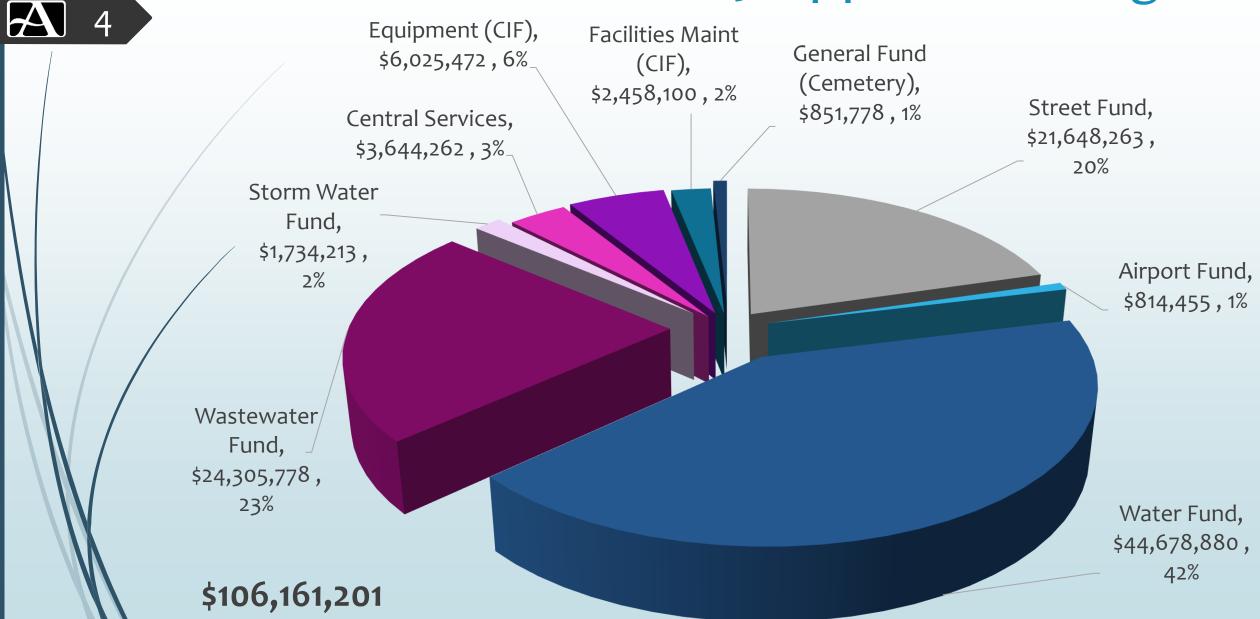
#### Elements of Master Planning



- ✓ Assessment of Existing System Conditions
- ✓ Level of Service Goals
  - ✓ Plans and Policy Level Decisions
- ✓ Population/Demand Projections (typically a 20 year planning period)
- ✓ System Component Analysis
  - ✓ Water: sources, treatment, distribution, conservation
  - ✓ Transportation: roadway, bike, pedestrian, transit, rail, other
  - ✓ Wastewater: collection, treatment
  - ✓ Stormwater: collection piping and detention capabilities
  - ✓ Electric: service levels, reliability and rates
- ✓ Capital Improvements Plan
- ✓ Operations, Maintenance, Regulatory Impacts
- ✓ Financial Analysis
  - ✓ Revenue Stability
  - ✓ Rate Structure
  - ✓ SDC (future capacity)
  - ✓ Staffing



# Public Works BN 2017-19 Approved Budget

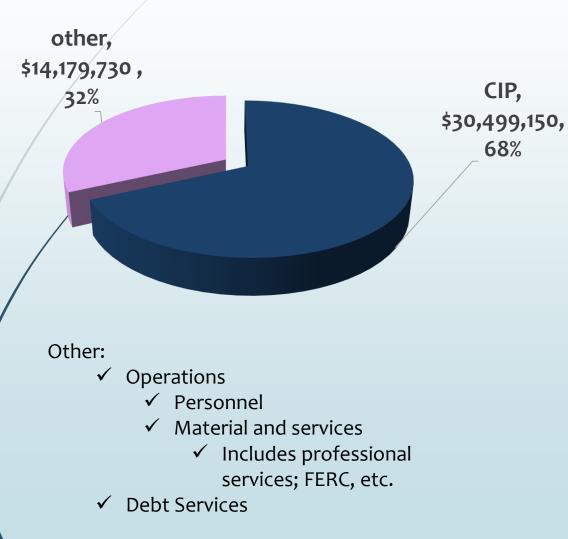


- Current Plan:
  - Comprehensive Water Master Plan
    - Adopted in 2012, Carollo Engineers
  - Water Management and Conservation Plan
    - Completed 2013, City Staff
- Update
  - In Progress
  - RH2 Engineering
    - Includes update to the conservation modeling by Maddaus
  - Will be complete by June 2019
    - Plan delayed as staff completes Phase 1 for the new Water Treatment Plant which will drive cost projections and ancillary improvement needs
- Regulatory Requirements
  - Oregon Department of Human Services through Oregon Administrative Rules (OAR) Chapter 333, Division o61, Public Water Systems

 $\mathbf{A}$  6

# Water Fund – CIP (BN 2017-19)

**Water Fund Total** \$44,678,880





# Water Fund – CIP (BN 2017-19)

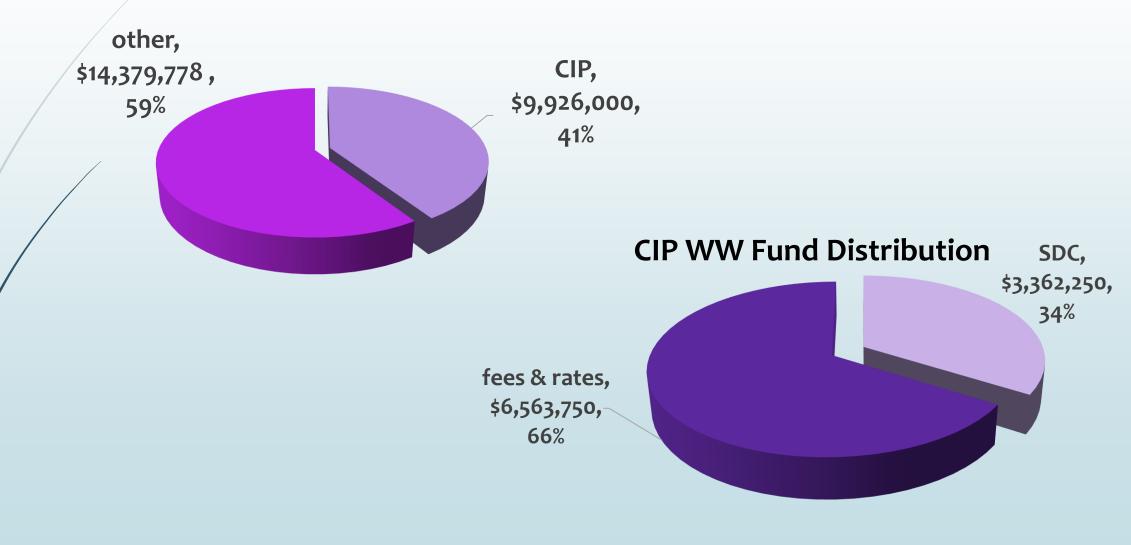
$\Delta$ 7				
2	PROJECT NAME	ADOPTED		ACTUAL
PROJECT STATUS CODES for progress on schedule	PROJECTIVAME	BN 2017-19	anticipated	BN 2017-19
delayed somewhat	Water Supply			
significant delays	Ashland (TID) Canal Piping: Starlite to Terrace Street	\$1,452,000	\$600,000	\$123,851
completed	TID Terrace St Pump Station Improvements	\$650,000	\$910,000	\$193,414
_	Reeder Reservoir Access Road TMDL Compliance	\$116,000	\$0	\$0
	East & West Fork Transmission Line Rehabilitation	\$309,000	\$103,000	\$0
	Ashland Creek West Fork Bridge Construction	\$129,000	\$10,000	\$0
Multi-year project;	Sediment TMDL in Reeder Reservoir	\$120,000	\$0	<u>\$0</u>
likely 6 years; ties	Subtotal Water Supply	\$2,776,000	\$1,623,000	\$317,266
several projects	Water Treatment & Storage			
together	7.5 MGD Water Treatment Plant	\$23,306,000		\$367,674
	Permanganate Feed Facility Study & Implementation	\$316,000		\$300,000
	Subtotal Water Treatment & Storage	\$23,622,000	\$1,216,000	\$667,674
	Water Distribution	1-6	L	1.0
	Park Estates Pump Station/Loop Road Reservoir Alternatives	\$2,604,000	\$1,991,000	\$482,093
	Granite Reservoir Valving	\$127,000	h	\$0
	Radio Read Meter Program	\$126,000	\$125,000	\$25,000
	Subtotal Water Distribution	\$2,857,000	\$2,116,000	\$507,093
_	Water Mainline Projects	¢475.000	ć475.000	ė o
Balance	Siskiyou Boulevard - Crowson Road south towards I-5 Exit 11	\$175,000	\$175,000	\$0 \$0
contracted jobs	Oak Street - Nevada to Bear Creek Bridge Grandview Drive - Skycrest Dr to Ditch Rd	\$273,200		\$0 \$0
with PW work	Ivy Lane - Morton Street to west end of Ivy Lane	\$131,250 \$357,000	\$50,000	\$0 \$0
force capabilities	Ivy Lane - South Mountain to FH-16AD-038	\$103,000	\$73,000	
\\\\	A Street - 1st St to 6th St	\$103,000	\$50,000	\$72,333 \$0
	Misc Water Line Projects (in-house crews)	\$49,700	\$50,000	\$0 \$0
	Subtotal Water Mainline Projects	\$1,244,150		\$72,333
	WATER TOTAL	\$30,499,150		\$1,564,366
	WATER TOTAL	יכיונל לדנייכי	75,020,000	סטכנדטנויק

- **■** Current Plan:
  - Comprehensive Sanitary Sewer Master Plan
    - Adopted in 2012, Keller Associates
  - Wastewater Facilities Plan
    - completed 2014, Keller Associates
- Update
  - A facilities plan update and efficiency assessment is out for proposals
  - Should be awarded in November 2018
    - Will be complete by August 2019
    - Will assess Wastewater Treatment Plant hydraulic and mechanical systems and assess the timing and need for the 3<sup>rd</sup> oxidation ditch
  - Planning for collection system plan update in BN 2019-21 (2<sup>nd</sup> year)
- Regulatory Requirements
  - Oregon Department of Environmental Quality (DEQ) is the regulatory agency through Oregon Administrative Rules (OAR) Chapter 340

# Wastewater Fund – CIP (BN 2017-19)







# Wastewater Fund – CIP (BN 2017-19)

10

	*				
	STATUS	PROJECT NAME	ADOPTED		ACTUAL
	T.		BN 2017-19	anticipated	BN 2017-19
		Wastewater Treatment Plant			
		Outfall Relocation / Fish Screen	\$660,000	\$620,000	\$480,616
assessing		Shading (Capital Cost + first 6 years of O&M)	\$1,262,000	\$300,000	\$28 <b>,</b> 000
timing and need		Oxidation Ditch Shell	\$5 <b>,</b> 020 <b>,</b> 000	\$50 <b>,</b> 000	\$O
with new		RAS Pump Replacement	\$122 <b>,</b> 000	\$120,000	\$O
Facilities		Subtotal Treatment Plant	\$7,064,000	\$1,090,000	\$508,616
Update		Wastewater Collection System			
\		Wastewater Line Upsizing - 18" & 24" Parallel Trunkline along Bear Creek	\$1,424,000	\$0	\$0
		Wastewater Line Replacement; 15" Main - Mountain Avenue	\$1 <b>41,</b> 000	\$140,000	\$0
\		Grandview Pump Station Replacement	\$697,000	\$505,000	\$504,823
		Wastewater Line Replacement; 15" Main - A Street	\$600,000	\$100,000	\$O
		Subtotal Collection System	\$2,862,000	\$745,000	\$504,823
		WASTEWATER TOTAL	\$9,926,000	\$1,835,000	\$1,013,439
	PRO.	JECT STATUS CODES			

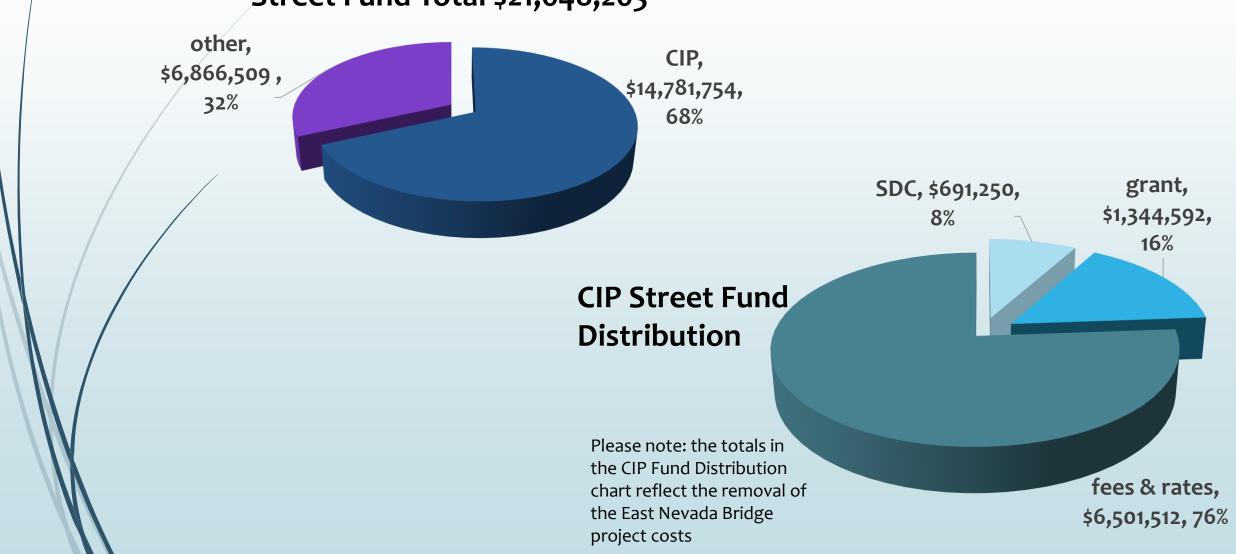
- progress on schedule delayed somewhat
- significant delays completed

- Current Plan:
  - Transportation System Plan (TSP)
    - Adopted in 2013, Kittleson & Associates, Inc.
  - Wastewater Facilities Plan
    - completed 2014, Keller Associates
- Update
  - Transit Feasibility Study being completed by Nelson Nygaard
    - ► Should be complete by June 2019
    - Coordinated with the MPO and RVTD
  - Planning for full Transportation System Plan update in BN 2019-21 (2<sup>nd</sup> year)
    - Coordinate with the Transportation Growth Management Grant that will be awarded in 2019
- Regulatory Requirements
  - Oregon Department of Transportation and Department of Land Conservation and Development through Oregon Administrative Rules (OAR) Chapter 660

### Transportation (Street) Fund – CIP (BN 2017-19)







# Transportation (Street) Fund – CIP (BN 2017-19)

	12			•	
4	13	The state of the s	Г		
	PROJECT STATUS CODES				
	progress on schedule 2		ADOPTED		ACTUAL
	progress on schedule delayed somewhat	PROJECT NAME	BN 2017-19	anticipated	BN 2017-19
	significant delays completed	Roadway	, ,	•	, ,
	Completed	Railroad Crossing Improvements; Hersey & Laurel	\$450,000	\$50,000	\$34,995
		Independent Way - Washington St to Tolman Creek Rd (design const only)	\$1,590,000	\$500,000	\$100,800
$\mathbb{I}$	Council removed	N. Main Refuge Island	\$80,000	\$80,000	\$0
$\blacksquare \setminus$	from this BN will	East Nevada Street Extension	<del>\$6,494,400</del>	<del>\$0</del>	\$0
1	reconsider timing	Grandview Drive Improvements - Phase II	\$350,000	\$0	\$0
1	with TSP update	City Wide Chip Seal Project	\$93,404	\$0	\$0
		Subtotal Roadway	\$9,057,804	\$630,000	\$135,795
$\mathbb{N}$		Street Improvements/Overlays per Pavement Management System			
$\mathbb{I} \setminus \mathbb{I}$		Overlay/Partial Rebuild - N Mountain Avenue - Hersey to I-5	\$840,000	\$40,000	\$4,495
	Construction	Overlay - Wightman Street - Quincy to Siskiyou	\$225,000	\$25 <b>,</b> 000	\$630
$\Pi \Pi \Pi$	will continue	Repave/Rebuild - Hersey Street - N. Main to N. Mountain	\$4,000,000	\$600,000	\$189 <b>,</b> 155
$\mathbb{I} \setminus \mathbb{I}$	into BN 2019-21	Overlay/Partial Rebuild - N Mountain Avenue - E.Main to R/R Tracks	\$200,000	\$20 <b>,</b> 000	\$0
		Subtotal Street Improvements/Overlays	\$5,265,000	\$685,000	\$194,280
		<u>Sidewalk/Pedestrian</u>			
		Hersey Street - N Main Street to Oak Street (CMAQ)	\$250,000	\$50,826	\$50,826
	\ \\ / \	Downtown ADA Ramp Replacement	\$88,950	\$25,000	\$8,068
	\	N Main Street RRFB Installation - Nursey Street & Van Ness Avenue	\$75,000	\$75 <b>,</b> 000	\$0
	\ \\\\ / <u> </u>	Mountain Avenue RRFB Installation - Fair Oaks Avenue	\$40,000	\$40,000	\$0
	\ \V	A Street - Oak Street to 100' west of 6th Street	\$155,000	\$50 <b>,</b> 000	\$0
	\ <b>\ \</b> \ \	Subtotal Sidewalk/Pedestrian	\$358,950	\$240,826	\$58 <b>,</b> 894
	\\\\	<u>Bicycle</u>			
	W/	Downtown Super Sharrows	\$100,000	\$50,000	\$0
		Subtotal Bicycle	\$100,000	\$0	\$0
		TRANSPORTATION TOTAL	\$14,781,754	\$1,555,826	\$388,968

#### **A** 14

#### Strom Drain Fund

- Current Plan:
  - Storm Water and Drainage Master Plan
    - Adopted in 2000, Tetra Tech/KCM
- Update
  - Update to the SW and Drainage Master Plan began in 2017 by Kennedy Jenks
    - ► Should be complete by June 2019
    - City staff completing filed work for modeling
- The Storm Water Fund was created in 2017
  - No current CIP projects are in the financially constrained plan
- Regulatory Requirements
  - Oregon Department of Environmental Quality (DEQ) through a NPDES Municipal Separate
     Storm Sewer System (MS4) Discharge Permit based on the Bear Creek Watershed TMDL limits

#### Facilities Maintenance - Master Plan



- Current Plan:
  - ► Facilities Master Plan and Space Needs Analysis
    - ■Completed June 2008, ORW
    - Intended as a guide for effective use of City facilities
- Update
  - **■** City Hall Decision
    - **■**ORW 2018
    - ► Should be complete by March 2019
  - ► Should complete a full facilities review in BN 2019-21
- Regulatory Requirements
  - Building Code
  - **■** City Council



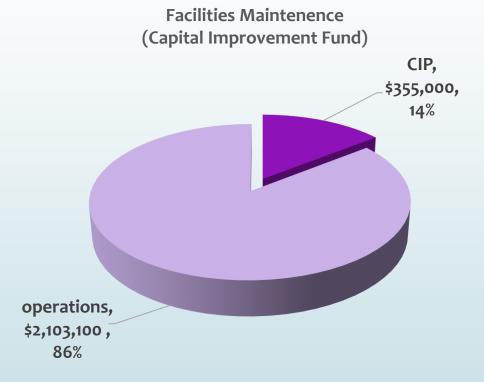
# Facilities Maintenance Capital Improvements Fund (BN 2017-19)



- Utilities; all City Buildings
- Janitorial
- Operations and Maintenance
  - Smaller "capitalizable" projects

#### Revenues

- Internal charges
  - Use of facility charges; space and all utilities
  - Parks uses some SDCs
- Grants (if appropriate)



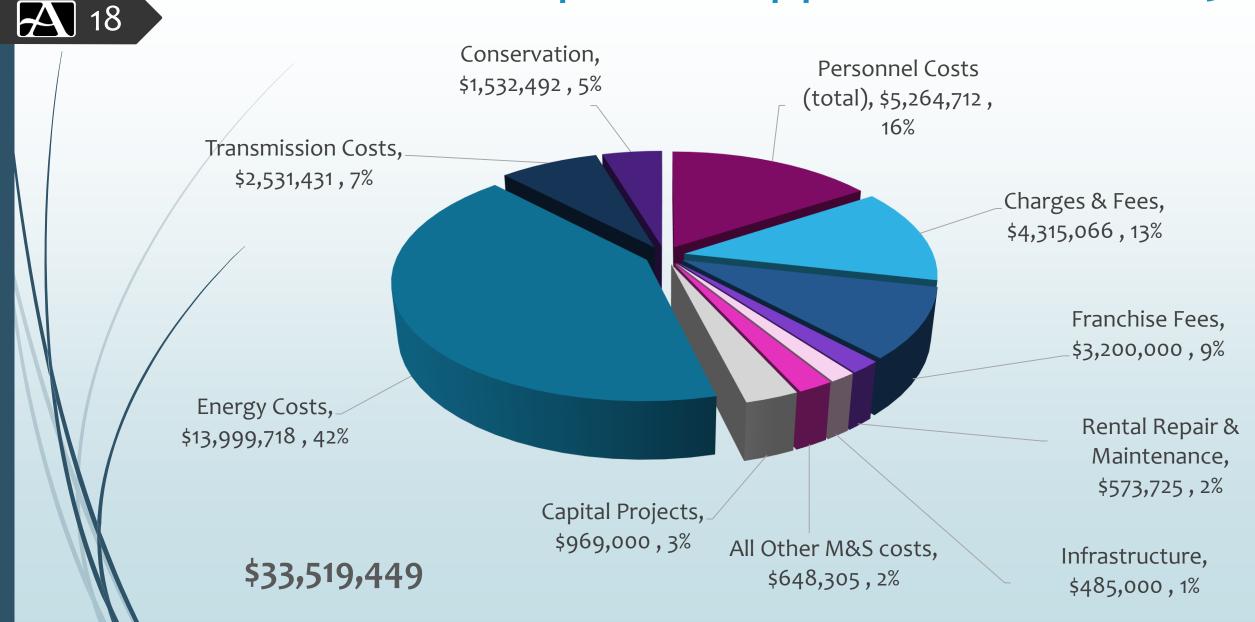
PROJECT STATUS CODES
progress on schedule
delayed somewhat
significant delays
completed

		<u>Administration - City Facilities</u>			
	2018-27	City Facility Upgrades & Maintenance	\$355,000	\$300,000	\$0
		ADMINISTRATION - FACILITIES TOTAL	\$355,000	\$0	\$0
- 7					

PW Other Significant Projects (BN 2017-19) (not CIP)

	OTHER PROJECTS								
PW Project#	PROJECT NAME	PROPOSED BN 2017-19	ANTICIPATED	ACTUAL BN 2017-19	DESIGN	DESIGN	CONST	CONST	Consultant/Support Point of Contact
	<u>Transportation</u>								
2016-31	Transit Feasibility Study	\$99,394	\$100,000	\$48,515	Х		na	na	Nelson Nygaard
2018-07	Transportation/Wastewater SDC Update (sewer)	\$60,000	\$40,000	\$29,235	Х	X			Galardi/Kittleson
	Water Supply								
	Water Master Plan	\$315,976	\$315,000	\$226,579	Х		na	na	RH <sub>2</sub>
	FERC Dam Engineer	\$80,686	\$100,000	\$76,537	Х		na	na	Bob Willis
	FERC Part 12 IC Inspection/PFMA Updates	\$0	\$20,000		Х		na	na	AECOM
2018-15	FERC Part 12 (2018)	\$97,500	\$80,000	\$27,309	Х		na	na	Cornforth
2018-17	Sediment Removal of East and West Fork	\$0		\$0					
	Water Conservation								
PO	Gilligan's Island Landscape and Irrigation Maintenance	\$4,000	\$4,000	\$4,000	na	na	Х	Х	Carols Colors
	DSS Water Conservation Model (part of the Water Master Plan)	-							Maddaus
	Wastewater Treatment Plant								
2018-31	WWTP Facilities Optimization	\$0	\$50,000	\$0			na	na	
	Storm Drain								
2015-11	Storm Water Master Plan	\$250,000	\$227,146	\$94,443	Х		na	na	Kennedy Jenks
2016-29	Stormwater Sediment Trap Dredging	\$70,000	\$51,185	\$51,185	na	na	Х	X	Mason Bruce & Girrard
	Airport								
2014-21	Airport Master Plan - ALP Update	\$341,793	\$340,000	\$235,287	Х		na	na	Century West
	Airport Tree Trimming	\$53,100	\$25,000	\$13,001	na	na	Х		Frison Tree Service
2018-22	FBO Restrooms Update	\$25,000	\$25,000	\$0					
	Administration - City Facilities								
2017-06	Pioneer Hall Architectural/Engineering Design	\$55,320	\$40,024	\$40,024	Х	Х	na	na	Ennis / Marquess
2016-23	Police Department Generator Replacement Engineering and Construction	\$100,746		\$91,404	Χ	Х	Х	Х	Cummins Northwest
2018-14	Engineering Workspace Reconfiguration	\$30,000	\$30,000	\$0		Х	Х		
2009-07	Gun Club Wetland Mitigation	\$347,704	\$350,000	\$254,043	Х	Х	Х		CEC/TOL/Henderson
	Pioneer Parking Lot Wall Improvement Design and Construction	\$73,810	\$70,000	\$10,623	Х				Covey Pardee/Ciota
	Butler Bandshell Repair and Improvement	\$70,000	\$67,260	\$67,260		X	X	X	ACE Eng/Vitus
2018-12	City Hall Architectural/Engineering Concepts, Design, Const	\$97,085	\$97,085	\$4,876	Х				ORW
		\$2,172,114	\$2,123,104	\$1,274,322					

## Electric Fund – Expenses Approved BN 2017-19





# Electric Department – Master Plan 10 Year System Planning Study

- **■** Current Plan:
  - ► Adopted in 2014
  - Completed by CVO Electrical Systems, LLC
- Update
  - Recommend updating in BN 2019-21 (year 2)
  - OS Engineering
- Regulatory Requirements
  - Oregon Public Utilities Commission NESC safety regulations

### Electric Fund – Capital Improvements BN 2017-19



- Capital projects are 3% of total budget
- Based upon an approved 10 year Plan
- All funded through fees and rates
- Evaluating potential grant options
- Will develop 20 year capital plan for future budgets

		ADOPTED	ANTICIPATED	ACTUAL
	ELECTRIC DEPARTMENT	BN 2017-19	expendatures	BN 2017-19
	Install New Servcies & Infrastructure: Cost include new transformers,	\$600,000	\$348,000	\$148,000
	switch cabinets, poles and conductors to service new development	3000,000	7540,000	\$140,000
	Electric Utility Upgrades: Cost for repairs and replacement of aging	\$200,000	£200.000	£400.000
	infrastructure identified during routine inspections	\$200,000	\$200,000	\$100,000
	SCADA Improvements, Routine Maintenance, Liscensing and Upgrades	\$39,000	\$115,400	\$15,400
	MAS Design Review and Purchase Study: feasibilty for City ownership,			
	valuation of substation, and ROI	\$55,000	\$0	\$0
PROJECT STATUS CODES progress on schedule delayed somewhat	New Distrbution Buss at Ashland Substation	\$0	\$0	\$0
significant delays completed	Purchase of Mountain Ave Substation	\$0	\$0	\$o
\	Mountain Ave and Ashland Substation Interite Engineering Study and	t75 000	t75 000	to
11	Benefit Analysis	\$75,000	\$75,000	\$0
	ELECTRIC	\$969,000	\$738,400	\$263,400



# BN 2019-21 Planning 20 Year CIP

- Capital Plans
  - Utilize Master Plans on a 20 year horizon
  - Update every 5-8 years
  - Evaluate changes every budget cycle and verify project/program priorities
  - Include Council goals and priorities
- 20 Year CIP
  - Layer project priorities
  - Assess utility components with street improvements

- Budgeting
  - 2 year appropriation; forecast spending
  - Capital Program focus on 6 years
    - with the ability to forecast through the20 year planning horizon
  - Update every 2 years
  - Validate priorities and project timing
  - Capital Plan approved by Council ahead of budget
    - Ensures forward planning
    - Allows multi-year programming
    - necessary for larger capital projects that span more than one budget cycle

# Recap: Coordination Capital Plans, Rates and Operations

- Financing and Rates
  - Ensure a financing plan is included in each Master Plan
  - Evaluate long term costs
  - Plan ahead for rate increases
  - Smooth the cost of operations and minimize dramatic increases

- Maintenance vs Capital
  - CIP allows for planned capital expenses
  - Should reduce the need for major unplanned maintenance expenses
- Operational Expenses
  - Generally, should be known and predictable